


## The Sherwood

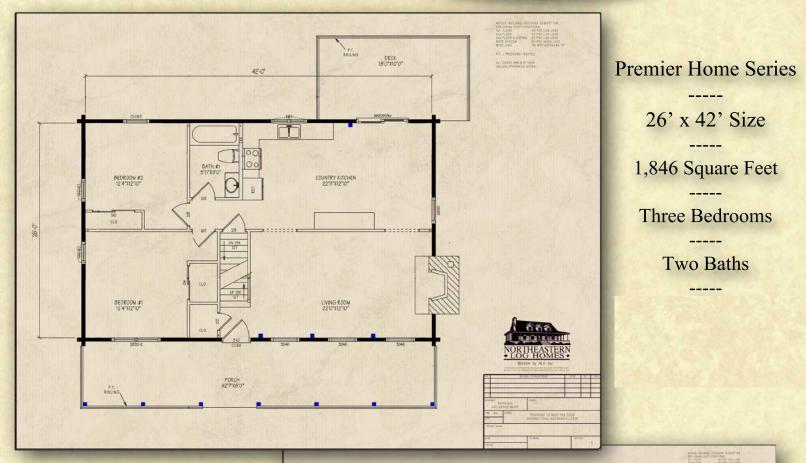




Northeastern Log Homes info@northeasternlog.com 800-624-2797 www.northeasternlog.com \*Artist's rendering, photography and optional design ideas may vary from the standard model. Please <u>always</u> consult the standard floorplan and refer to the Premier Series material list as to what is included.



## The Sherwood



**Optional Design Ideas:** 

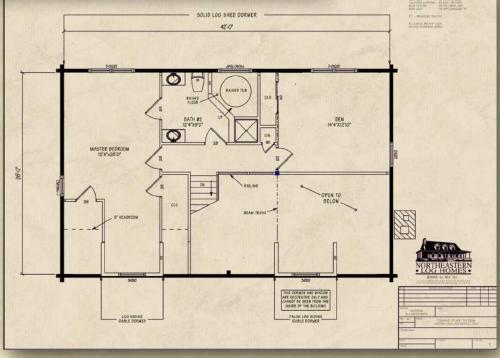
Remove the partition wall between the two first floor bedrooms to create a master bedroom suite on the first floor

Open up the false log siding gable dormer to allow more light into the great room

The upstairs bath window is a picture unit--it can be changed to a double-opening casement unit

The Den upstairs can easily be made into a 4th bedroom, or, alternatively the wall of the Den can be removed to create a fantastic loft area that overlooks the downstairs Great Room

A small porch entrance can be added off to the kitchen side



## Northeastern Log Homes info@northeasternlog.com 800-624-2797 www.northeasternlog.com

\*Artist's rendering, photography & optional design ideas may vary from the standard model. Please <u>alwavs</u> refer to the standard floorplan and consult the Premier Home Series Material List as to what is included. All plans, photography and images copyright NLH 2016

