





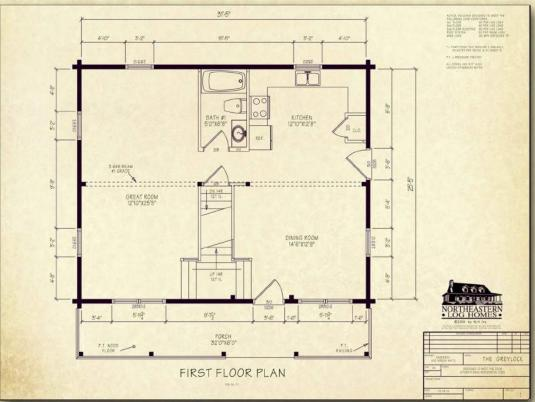
Traditional Home Series--The Greylock

Northeastern Log Homes info@northeasternlog.com 800-624-2797 www.northeasternlog.com

\*Artist's rendering, photography and optional design ideas may vary from the standard model. Please always consult the standard floorplan and refer to the Traditional Home Series materail list as to what is included.







## **Optional Design Ideas**

Extend the dormer across the second floor and add windows to really enlarge the upstairs bedroom areas

Build in a bench seat at the dormer locations upstairs

Utilize only the kitchen/dining side stair access. Now the living room becomes that much larger

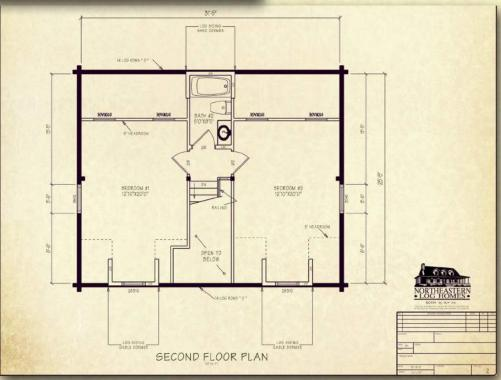
Change the window in the rear or side of the living room to a frenchwood gliding door

Add a deck off the rear or side of the living room for gatherings or easy access to the BBQ grill



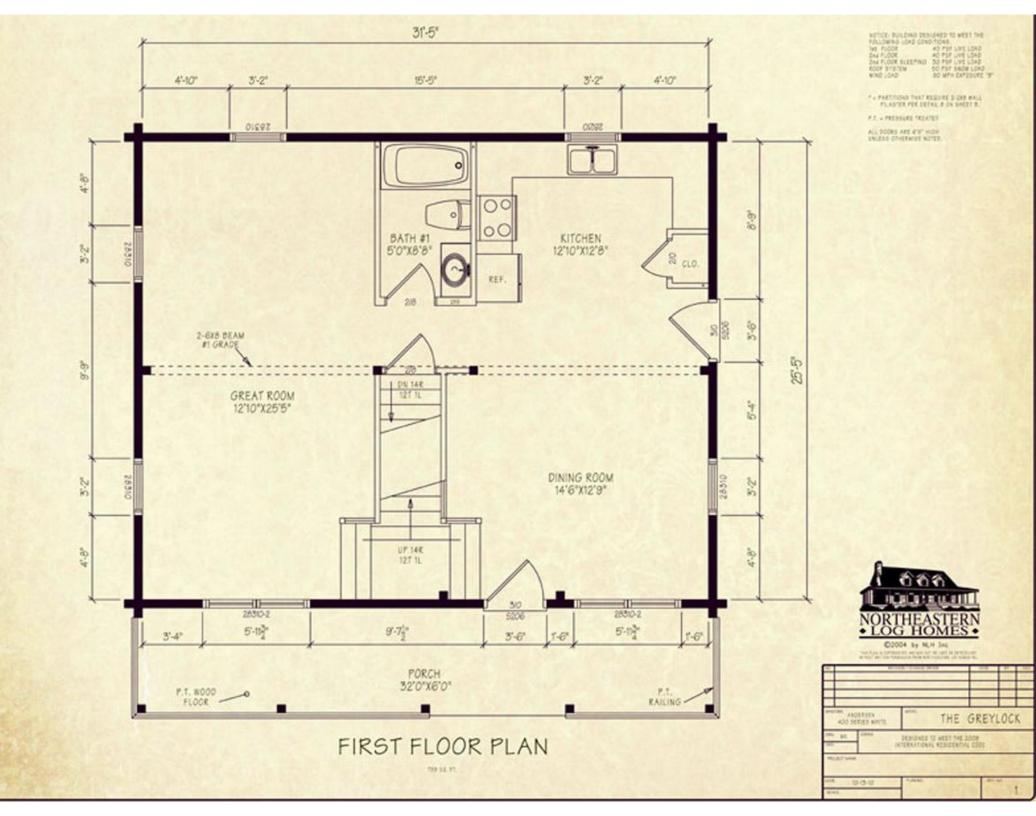
ceiling on the entire second floor and open to below area via rafters & ridge beam with knotty pine v-match included below. The 1st to 2nd floor area is done via regular

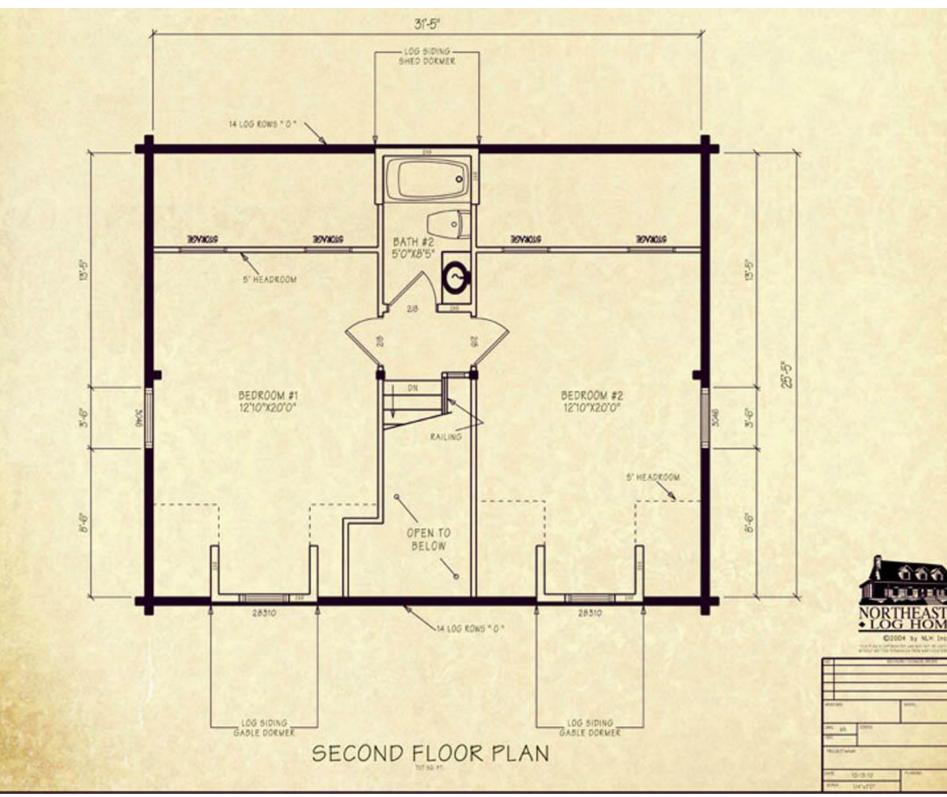
framing with knotty pine v-match optional for the 1st floor ceiling. See material list for full details.



## Northeastern Log Homes info@northeasternlog.com 800-624-2797 www.northeasternlog.com

\*Artist's rendering, photography and optional design ideas may vary from the standard model. Please always consult the standard floorplan and refer to the Traditional Home Series material list as to what is included.





LOG HOMES

2